# LECTURE: 1-5: TRIGONOMETRY REVIEW AND INVERSE TRIGONOMETRIC FUNCTIONS

# **Basic Trigonometry**

In this class you are **expected** to have some basic understanding and proficiency in trigonometry. Specifically, you should know (a) the triangle definitions of all six trigonometric functions, (b) the definitions of the four non-sine and cosine trigonometric functions in terms of sine and cosine, (c) be able to graph all six trigonometric functions, (d) be familiar with the unit circle definition and be able to evaluate all trigonometric functions at common angles without the use of a calculator, (e) memorize and be able to use six basic, trigonometric identities.

# The Triangle Defintion

**Example 1:** Sketch a right triangle with side *a* adjacent to an angle  $\theta$ , *o* opposite of the angle  $\theta$  and hypotenuse *h*. Define each of the six trigonometric functions in terms of that triangle.

a) $\sin \theta$	b) $\cos \theta$	c) $\tan \theta$	d) $\sec \theta$	e) $\csc \theta$	f) $\cot \theta$
------------------	------------------	------------------	------------------	------------------	------------------

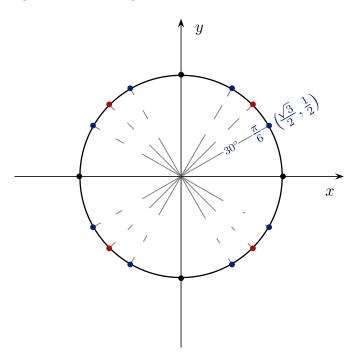
## Functions in Terms of Sine and Cosine

**Example 2:** Define the following four functions in terms of sine and cosine. How does this relate to your answers to Example 1?

(a) $\tan \theta$ (b) $\sec \theta$ (c) $\csc \theta$	(d) $\cot \theta$
---	-------------------

## The Unit Circle Approach

**Example 3:** Using the 45-45-90 triangle and 30-60-90 triangle find the coordinates on the unit circle in Quadrant 1. What pattern do you see? What coordinate on the unit circle gives sine? What coordinate gives cosine? Does this agree with the triangle definition of sine and cosine? Now, reflect the points in quadrant 1 into quadrant 2.



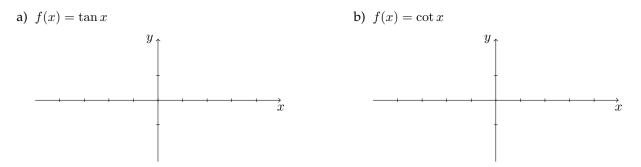
**Example 4:** Using the unit circle idea, find sine and cosine of the following angles. Don't look back at page 1. Rather, sketch a small unit circle and ask yourself these questions (1) what quadrant?, (2) what triangle or axis?, (3) are you looking for x (horizontal) or y (vertical)?

(a)  $\sin(-\frac{2\pi}{3})$  (b)  $\cos(\frac{11\pi}{4})$  (c)  $\cos(\frac{3\pi}{2})$ 

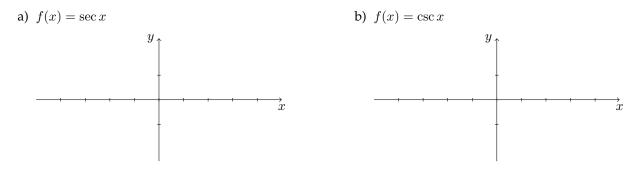
#### **Example 5:** Find the following values.

(a) 
$$\tan(\frac{3\pi}{4})$$
 (b)  $\cot(\frac{\pi}{6})$  (c)  $\sec(\pi)$ 

**Example 6:** Graph the following functions on  $[-\pi, \pi]$ . Clearly label any asymptotes.



**Example 7:** Graph the following functions on  $[-2\pi, 2\pi]$ . Clearly label any asymptotes.



#### **Common Identities**

When you first learned trigonometry you probably had to prove a bunch of equivalencies using various identities. Perhaps you discussed why these identies were true. Some of you may have been asked to memorize all of these and some of you may have been allowed a note card/ cheat sheet. In this class you need to have the following **SIX** identities and no more.

**The Pythagorean Identities:** Looking at the unit circle, derive an identity involving sine and cosine using the pythagorean theorem. This is (a). Next, divide the answer to (a) by  $\cos^2 \theta$  to obtain a new identity for (b). Finally, divide (a) by  $\sin^2 \theta$  to obtain the third Pythagorean identity for (c).

(a) Identity #1 (b) Identity #2 (c) Identity #3

The Half/ Double Angle Identities: You have probably seen the identities  $\cos(2\theta) = 1 - 2\sin^2\theta$  and  $\cos(2\theta) = 1 + 2\cos^2\theta$ . It is more likely that we will use these slightly differently in this class. Solve these identities for  $\sin^2\theta$  and  $\cos^2\theta$  respectively. Finally, given an identity for  $\sin(2\theta)$ .

(a)  $\cos(2\theta) = 1 - 2\sin^2\theta$  (b)  $\cos(2\theta) = 1 + 2\cos^2\theta$  (c)  $\sin(2\theta)$ 

## **Inverse Trigonometric Functions**

Definition and graphs of  $\sin^{-1} x$  and  $\cos^{-1} x$ 

**Example 9:** Evaluate the following expressions.

(a)  $\sin^{-1}(\sqrt{3}/2)$  (b)  $\cos^{-1}(-1/2)$  (c)  $\tan(\arcsin 1/5)$ 

# **Definition and graph of** $\tan^{-1} x$

**Example 10:** Simplify the following expressions.

a)  $\tan^{-1}(-1)$  b)  $\tan^{-1}(\sqrt{3})$  c)  $\tan^{-1} 0$ 

**Example 11:** Simplify the following expressions.

a) $\sin(\tan^{-1}\frac{x}{2})$	b)	$\sin(2\arccos x)$
---------------------------------	----	--------------------

**Example 12:** How is  $tan^{-1}(1)$  different from solving the equation tan x = 1? Why does the former have only one value while the latter has an infinite number of values?

Example 13: Are the following statements true or false?

(a) 
$$\sin^{-1} x = \frac{1}{\sin x}$$
 (b)  $\tan^{-1}(-1) = \frac{3\pi}{4}, \frac{7\pi}{4}$  (c)  $\sin^2 x = 1 + \cos^2 x$